

Slight downward trend

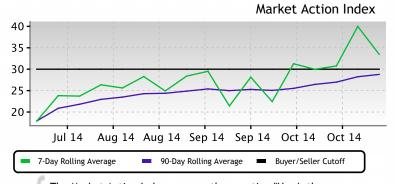
## This Week

The median list price in TAOS, NM 87571 this week is \$366,500.

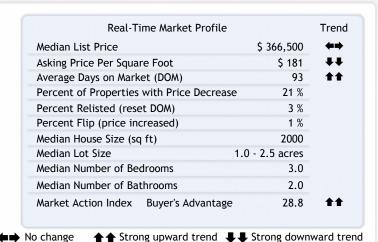
Inventory has been lightening lately and the Market Action Index has been trending up. Though days-on-market is increasing, these are mildly positive indications for the market.

# Supply and Demand

• Home sales have been exceeding new inventory for several weeks. Since this is a Buyer's market, prices are not yet moving higher as excess inventory is consumed. However, as the supply and demand trends continue, the market moves into the Seller's zone, and we are likely to see upward pressure on pricing.



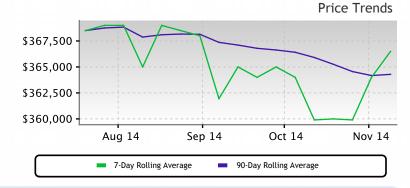
The Market Action Index answers the question "How's the Market?" by measuring the current rate of sale versus the amount of the inventory. Index above 30 implies Seller's Market conditions. Below 30, conditions favor the buyer.



### Price

 We continue to see prices in this zip code bounce around this plateau. Look for a persistent down-shift in the Market Action Index before we see prices deviate from these levels.

Slight upward trend



# **Quartiles**

#### Characteristics per Quartile

Investigate the market in quartiles - where each quartile is 25% of homes ordered by price.

	Quartile	Median Price	Sq. Ft.	Lot Size	Beds	Baths	Age	Inventory	New	Absorbed	DOM	ordered by price.
	Top/First	\$ 825,000	3579	2.5 - 5.0 acres	3.0	4.0	0	37	2	2	100	Most expensive 25% of properties
	pper/Second	\$ 465,000	2318	1.0 - 2.5 acres	3.0	2.0	0	37	0	3	98	Upper-middle 25% of properties
	Lower/Third	\$ 288,500	1651	1.0 - 2.5 acres	3.0	2.0	0	38	2	4	97	Lower-middle 25% of properties
Во	ttom/Fourth	\$ 161,950	1304	0.50 - 1.0 acre	2.0	1.0	0	38	2	4	79	Least expensive 25% of properties

SHARON BUMPAS GILSTER | HIGH COUNTRY REAL ESTATE SERVICES | (575) 758-2723